


COMPACT TRADITIONAL WALL PACK

DESCRIPTION

naturaLED® TWX compact traditional wallpack comes in rugged cast-aluminum housing with excellent thermal design. DLC Premium qualified, our TWX product offers a slim & compact appearance for your wall luminaires. The slim shape maintains an aesthetic appearance to replace any building's wallpack or perimeter lighting. Ideal for outdoor applications such as carports, loading areas, driveways, parking area and pathways. Designed for wall mounting above four feet from ground. New availabe in Wattage Selectable and Color Temperature Selectable.









Rated Life 50,000 Hours Warranty 5 Years

APPLICATIONS

Security, Pathway, Perimeter, Entryway, Area Lighting, and building facades

FEATURES

- DLC Premium Qualified
- IP65 Rated
- ETL, cETL Listed
- Selectable Wattages
- ColorTemp: 3CCT (3000/4000/5000K)
- •Voltage: 120-277V
- Input Current: 60W=0.67A, 100W=0.91A
- Power Factor >0.9 Surge Protection: 4KV • Beam Angle: ForwardThrow
- Dimmable: 0-10V
- CRI: 80
- Operating temperature: 40°F 122°F
- Built In Photocell Sensor Included (Easy ON/OFF Switch)
- Material: Die Cast Aluminum
- Lens: Borosilicate Glass Lens
- Finish: Corrosion resistant powder coating
- Colors: Bronze • 5 Year Warranty
- Optional for Purchase: Microwave Sensor, Emergency Drivers, Remote Control

ACCESSORIES



Microwave Sensor



Emergency Backup Driver



Remote Control

SAMPLE NUMBER FXTWX1		CTWX100SW/8CCT3/BZ-PI	IOSW/8CCT3/BZ-PHO					
FAMILY	SERIES	WATTAGE	SELECTABLE	CRI/COLOR TEMP	FINISH COLOR	ACCESSORY		
FX	TWX	100	SW	8CCT3	BZ	PH0		
Fixture	Compact Tradition Wall Pac	nal	Selectable Wattage	CRI 80 3000K 4000K	Bronze	Photocell Included		
				5000K				



















COMPACT TRADITIONAL WALL PACK

WALL & AREA LUMINAIRES

ORDERING

*P= Premium DLC / *S = Standard DLC

Watts (W)	Ordering Code	Description	CCT (K)	Lumens (Lm)	Equiv. Wattage (W)	Color	IP65 Rated	DLC (S/P)
25	7529	FXTWX60SW/8CCT3/BZ-PHO	3CCT	3,125	175-400	Bronze	•	Р
40			(3000/4000/	5,000				
60			5000K)	7,538				
60	7530	FXTWX100SW/8CCT3/BZ-PHO	3CCT	7,500	400-750	Bronze	•	Р
80			(3000/4000/	10,000				
100			5000K)	12,286				

ACCESSORIES (Ordered Separately)

Microwave Sensor



P10540 SEN-ANT-11WH (Remote Programmable Microwave Motion Sensor 0-10V Bi-Level Internal 12V Low Voltage)

Remote Control



P10316 SEN-BRI-RC100 (Remote Programmer for P10540)

Emergency Driver

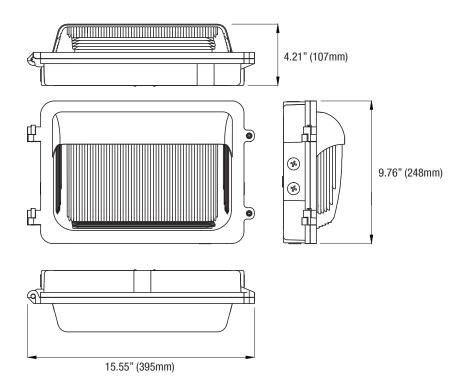


7336 BAEM4-60BC/MV-A (4W CEC Compliant LED Emergency Driver for #7529)

DIMENSIONS

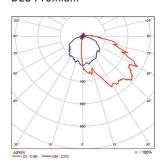
60SW 9.26-lbs


100SW 9.48-lbs




PHOTOMETRICS CHART

60 Watt DLC Premium





100 Watt DLC Premium



0	Center Beam fc	Beam Wid	lth
2.5R	510 fc	3.7 ft	4.8 ft
5.0R	128 fc	7.3 ft	9.6 ft
7.5ft	56.7 fc	11.0 ft	14.4 ft
10.0R	31.9 fc	14.7 ft	19.2 ft
12.5R	20.4 fc	18.4 ft	24.0 ft
15.0A	14.2 fc	22.0 ft	28.8 ft

PACKAGE

Case Oty 2 pcs

